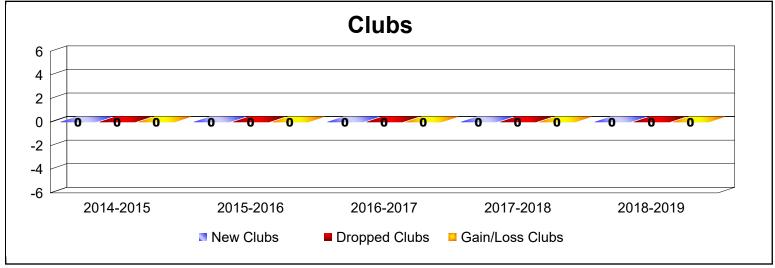
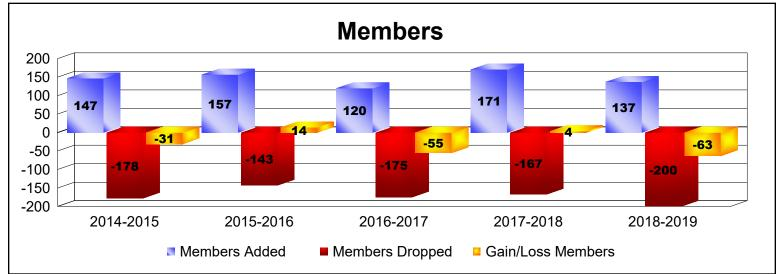
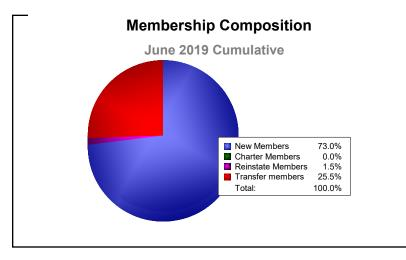
District 104 D

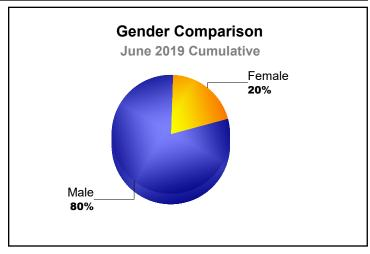
As of June 2019 Cumulative

Year	New Clubs	Dropped Clubs	Gain/ Loss Clubs	New Members	Charter Members	Reinstate Members	Transfer Members	Total Member Added	Total Members Dropped	Gain/ Loss Members
2014-2015	0	0	0	119	0	2	26	147	-178	-31
2015-2016	0	0	0	134	0	5	18	157	-143	14
2016-2017	0	0	0	114	0	3	3	120	-175	-55
2017-2018	0	0	0	105	4	2	60	171	-167	4
2018-2019	0	0	0	100	0	2	35	137	-200	-63
Average	0	0	0	114	1	3	28	146	-173	-26









MBR0065 Page 1 of 1 10/23/2019 1:29:21PM